Inorganic Chemistry with Doc M. Day 21. Transition Metals Complexes V: Reaction Mechanisms

Topics:

- 1. Substitution reactions: dissociative v. associative
- 2. Factors affecting reaction mechanisms
- 3. Stereochemistry of Reactions

- 4. Pseudorotation
- 5. The Chelate Effect
- 6. Trans Effect

A. Background/review

By definition, reaction mechanisms are part of the realm of kinetics. Reactions can be fast or slow. There may be two or more steps so an intermediate is involved. (a) Sketch the reaction profile for a 1-step reaction mechanism and (b) for a two-step mechanism. In both cases, make your reactions slightly exothermic. In (b), make the first step the rate-determining step.

(a)	(b)

B. Substitution reactions mechanisms: octahedral complexes

1. Octahedral complexes substitute ligands, one at a time:

$$ML_6^{+/-n} + L' \rightarrow ML_5L'^{+/-n} + L.$$

In class, you saw this reaction when I tossed some aqueous ammonia into a solutions of $[Co(H_2O)_6]CI_2$, $[Cu(H_2O)_6]CI_2$, and $[Ni(H_2O)_6]CI_2$. Write the substitution reaction that took place in each case, assuming that only one ammonia was added per metal complex ion.

2. How did that ammonia come to substitute a water ligand? Did the water ligand leave first or did it leave after the ammonia ligand became attached? Or... did it leave in some other arrangement somehow — like an S_{N2} in organic chemistry? To explore these possibilities one at a time, we need to sketch out what must be happening.

a. Dissociative mechanism. In the first	
suggested reaction mechanism, where the	
water ligand leaves and then the ammonia	
ligand comes in to the vacated position, we	
have an intermediate that is 5-coordinate	
(square pyramidal). Sketch the reaction profile	
for the reaction in the box and include 3-D	
sketches of the molecules and intermediates	
positioned near where they relate to the reaction	
profile. This mechanism is called <i>dissociative</i>	
because the rate-determining step is the loss of	
water ligand.	
1. What is the reaction mechanism, step-by-step?	
2. The first step of the reaction mechanism is the r	rate-determining step. What is the rate law?
b. Associative mechanism. The second suggest	ed
b. Associative mechanism. The second suggest mechanism is called <i>associative</i> in which the	ed
mechanism is called <i>associative</i> in which the	ater
mechanism is called <i>associative</i> in which the ammonia coordinates to the metal and then the wa	ater
mechanism is called associative in which the ammonia coordinates to the metal and then the walligand leaves. This is also a two-step mechanism	ater ner
mechanism is called associative in which the ammonia coordinates to the metal and then the walligand leaves. This is also a two-step mechanism involving a 7-coordinate intermediate. Make another	ater ner dding
mechanism is called associative in which the ammonia coordinates to the metal and then the waligand leaves. This is also a two-step mechanism involving a 7-coordinate intermediate. Make another reaction profile sketch like you did in (a) above, accordinate intermediate.	ater ner Iding sm is
mechanism is called associative in which the ammonia coordinates to the metal and then the waligand leaves. This is also a two-step mechanism involving a 7-coordinate intermediate. Make another reaction profile sketch like you did in (a) above, as molecular sketches to the drawing. This mechanism	ater ner Iding sm is
mechanism is called <i>associative</i> in which the ammonia coordinates to the metal and then the waligand leaves. This is also a two-step mechanism involving a 7-coordinate intermediate. Make another reaction profile sketch like you did in (a) above, as molecular sketches to the drawing. This mechanism called <i>associative</i> because the rate-determining states.	ater ner Iding sm is
mechanism is called associative in which the ammonia coordinates to the metal and then the waligand leaves. This is also a two-step mechanism involving a 7-coordinate intermediate. Make another reaction profile sketch like you did in (a) above, as molecular sketches to the drawing. This mechanism called associative because the rate-determining is the addition of new ligand (the first step.)	ater ner Iding sm is
mechanism is called associative in which the ammonia coordinates to the metal and then the waligand leaves. This is also a two-step mechanism involving a 7-coordinate intermediate. Make another reaction profile sketch like you did in (a) above, as molecular sketches to the drawing. This mechanism called associative because the rate-determining is the addition of new ligand (the first step.)	ater ner Iding sm is
mechanism is called associative in which the ammonia coordinates to the metal and then the waligand leaves. This is also a two-step mechanism involving a 7-coordinate intermediate. Make another reaction profile sketch like you did in (a) above, as molecular sketches to the drawing. This mechanism called associative because the rate-determining is the addition of new ligand (the first step.)	ater ner Iding sm is
mechanism is called associative in which the ammonia coordinates to the metal and then the waligand leaves. This is also a two-step mechanism involving a 7-coordinate intermediate. Make another reaction profile sketch like you did in (a) above, as molecular sketches to the drawing. This mechanism called associative because the rate-determining is the addition of new ligand (the first step.)	ater ner Iding sm is
mechanism is called associative in which the ammonia coordinates to the metal and then the waligand leaves. This is also a two-step mechanism involving a 7-coordinate intermediate. Make another reaction profile sketch like you did in (a) above, as molecular sketches to the drawing. This mechanism called associative because the rate-determining is the addition of new ligand (the first step.)	ater ner Iding sm is
mechanism is called <i>associative</i> in which the ammonia coordinates to the metal and then the waligand leaves. This is also a two-step mechanism involving a 7-coordinate intermediate. Make another reaction profile sketch like you did in (a) above, as molecular sketches to the drawing. This mechanism called <i>associative</i> because the rate-determining is the addition of new ligand (the first step.) 1. What is the reaction mechanism, step-by-step?	ater ner Iding sm is

C. Factors affecting reaction mechanisms

1. Let's analyze each of the two rate-determining reaction steps in terms of the enthalpy and entropy changes associated with getting to the top of the energy hill for the slow step. Complete this table thinking in terms of bond making and breaking.

	ΔH ^{act}	ΔS ^{act}
Associative mechanism, A	> 0 < 0	> 0 < 0
Dissociative mechanism, D	> 0 < 0	> 0 < 0

2. Still thinking in terms of the slow step for each of these mechanisms (A vs. D), what role would steric considerations play in deciding which pathway may be favored?
3. When organic chemists aren't busy waving their hands about steric considerations, they are waving their hands about electronic considerations. We've already seen how an increase in the oxidation state on the metal makes the metal-ligand interaction stronger (stronger bond energy.) An increase in the oxidation state on the metal would indeed favor one mechanism over the other. How is each step of each mechanism (A and D) affected by increasing the oxidation state?
4. CFSE Considerations. Another way to look at the electronic environment and how the rate is affected is to focus on the d-electron configurations and the CFSE for each reactant and intermediate. For example, octahedral Cr^{+3} complexes are known to be slow to undergo substitution reactions. We know the CFSE for Cr^{+3} (d³) is $-1.2D_0$, which is relatively large. This is the value we need to compare to the CFSE for the 5-coordinate square pyramid intermediate and then again to a 7-coordinate intermediate. The table given on Day 17, page 8 ("The Energy Levels of d Orbitals in Crystal Fields of Different Symmetries") allows one to make these calculations. All of the common geometries are included in the table and all the values have been reported in units of Δ_0 . a. Calculate the CFSE for d^3 in a square pyramidal geometry. Is this more or less stable than it was for the octahedron?

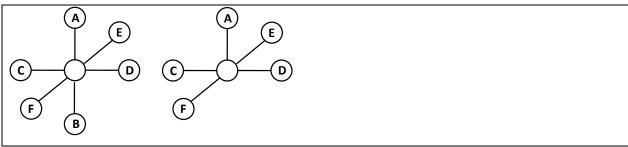
•	a 7-coordinate geometry. (Note: alt ordinate geometries are not much di on?	0 , , ,
compared with other d-configuration including those listed earlier.	r why octahedral d ³ complexes are	e greater forces at work here, too,
ligand substitution:	for d ⁴ , a configuration known to be	Kinetically fast with respect to
Octahedral d ⁴	square pyramidal d ⁴	pentagonal bipyramidal d ⁴
inert or kinetically inert. The opp	configuration d ³ are kinetically slow posite of inert is <i>labile</i> . These are k ns stable and unstable . What do th	inetic terms. Do not confuse
generally true with smaller coordin	mon than dissociative routes for oc ation numbers. Propose a mechan ⁻² (aq). For clarity, label the water m	ism whereby coordinated water

7. A third mechanism, something akin to the S_{N2} mechanism of organic chemistry is the interchange mechanism, I. The I mechanism covers a gamut between A and D. I mechanisms can be more A than D or more D than A in character. These are dubbed I_a and I_d , respectively.

D. Stereochemistry of Reactions

Dissociative mechanisms lead to five-coordinate complexes which can maintain a square pyramid geometry in the intermediate form (and frequently does so if the incoming ligand enters quickly or the intermediate can be stabilized by the solvent (water is a good ligand – and other solvents, such as acetonitrile, or anything with a Lewis base pair of electrons that are available – even the lone pair on chlorine in methylene chloride, for example. By numbers alone, there are plenty of solvent "ligands" always nearby.) Nonetheless, in some cases no ligand enters the coordination sphere and the five-coordinate complex can rearrange via a trigonal bipyramid. If this occurs, loss of stereochemistry also occurs.

1. Consider the octahedral complex labeled as shown at left:



- 2. Suppose the "B" ligand leaves in the first step of a dissociative mechanism. If the square-pyramidal geometry is maintained until a new ligand comes in, the product will have the same stereochemistry as the reactant (C and D trans to each other, etc.). If, however, the site remains vacant for too long, Ligands C and D or Ligands E and F can bend downward to create a trigonal bipyramidal geometry. Sketch these two possibilities in the space above to the right of the other sketches.
- 3. The relationship between the square pyramid and the trigonal bipyramid is one of an equilibrium. Now draw the three possible ways in which each of the trigonal bipyramids that you drew above can return to the square pyramid:

4. Would there be any advantage from a CFSE standp	
complex to shift and become a trigonal bipyramidal collaboration trigonal bipyramidal d ³	trigonal bipyramidal d ⁴
Comparison to square pyramidal:	Comparison to square pyramidal:
E. Pseudorotation in trigonal bipyramid con Related to the above discussion, compounds the undergo an exchange between axial and equatorial po	at are known to be trigonal bipyramidal often ositions. One notices this in slow time-frame
spectroscopic studies such as NMR (measuring things the F-19 NMR (works just like proton) of a trigonal bipy of F at normal temperatures, but two types (axial and 6). 1. Starting with the assigned trigonal bipyramid shown	yramidal MF ₅ complex would show only one type equatorial) at very low temperatures.
C B	
Now each of these three square pyramidal geometric two different ways. Show them here.	ies can revert back to the trigonal bipyramid in

This distribution of products represents just one cycle of trigonal bipyramidal-to-square planar-totrigonal bipyramidal. Looking over all six resulting products, what fraction of the ligand locations in the products are axial or equatorial?

	Α	В	С	D	E
Axial					
Equatorial					
Total	1	1	1	1	1

If the fraction in axial positions for all five ligands is 2/5 and equatorial is 3/5, then only this one cycle is necessary to completely average the five positions. Is this the case?

If it is not, how many cycles would be necessary to get the job done? Hint: you may want to think in terms of the least common multiple.

F. The Chelate Effect.

1. The chelate effect is easy to understand in terms of entropy. For example, consider the two similar substitution reactions in aqueous solution:

$$Cu(H_2O)_6^{+2} + 2 NH_3 \rightarrow Cu(H_2O)_4(NH_3)_2^{+2} + 2 H_2O$$
 $\Delta H = -46 \text{ kJ/mol} \quad \Delta S = -8.4 \text{ J/mol K}$

$$\Delta H = -46 \text{ kJ/mol}$$

$$\Delta S = -8.4$$
 I/mol K

$$Cu(H_2O)_6^{+2} + en \rightarrow Cu(H_2O)_4(en)^{+2} + 2 H_2O$$

$$\Delta H = -54 \text{ kJ/mo}$$

$$\Delta H = -54 \text{ kJ/mol}$$
 $\Delta S = +23 \text{ J/mol K}$

Predict the signs for ΔH and ΔS for these reactions:

$$Cu(NH_3)_6^{+2} + en \rightarrow Cu(NH_3)_4(en)^{+2} + 2 H_2O$$

$$\Delta H =$$

$$Cu(NH_3)_6^{+2} + 3 \text{ en } \rightarrow Cu(en)_3^{+2} + 6 H_2O$$

$$\Delta S =$$

$$Cu(en)_3^{+2} + 2 dien^* \rightarrow Cu(dien)_2^{+2} + 3 en$$

$$\Delta H =$$

$$\Delta S =$$

2. Another aspect of a chelate ligand's ability to form stable compounds can be seen when we think of trying to substitute a bidentate ligand with two monodentate ligands. When one leg of a chelate

^{*}Recall dien is NH₂CH₂CH₂NHCH₂CH₂NH₂

chances that the loose end with re-associate.	Sketch this "drama and action" here:

dissociates, the other end still holds the chelate in the neighborhood and significantly increases the

G. The Trans Effect (Substitution Reactions of Square Planar Complexes).

Substitution reactions for square planar complexes follow associative pathways. The ligands strongly influence which ligand will leave during the dissociation part of the mechanism (the downhill part of the reaction profile). The trans effect is a story of greed and cunning. Any particular ligand shares most of its overlap with the metal's orbital with the ligand trans to it. This is true for p- and d-orbitals and is quite easy to see with the p-orbitals. A ligand shares p-orbital overlap with the ligand across from it but none with the ligands cis to it. The d-orbitals are similar — and we are mostly concerned with the e_g orbitals as the e_g are non-bonding as we have seen (unless we have pi-back bonding). If a ligand is forming a strong bond with the metal, the result is that the ligand trans to the strongly bonded ligand has its bonding to the metal weakened. The weakened metal-ligand bond is more likely to undergo substitution reactions.

There is a series of ligand tough guys called the trans-director series. It includes, in part:

$$CN^- > I^- > Br^- > CI^- > NH_3 > py > OH^- > H_2O$$

Most of this chemistry has been done on square planar Pt^{+2} complexes. Complete the reactions, sketching out the complexes as you go:

$$Pt(NH_3)_4^{+2} + Cl^- \rightarrow$$
 [A] and then: [A] + $Cl^- \rightarrow$

$$PtCl_4^{-2} + NH_3 \rightarrow$$
 [B] and then: [B] + $NH_3 \rightarrow$

Review for the ACS final exam

- 1. Which species is most likely to add a ligand (increasing its coordination number by one) to its coordination sphere?
 - (a) $[Ni(P(C_2H_5)_3)_4]SO_4$
 - (b) $[Cr(H_2O)_6]SO_4$
 - (c) $(NH_4)_2[ZnCl_4]$
 - (d) $K_3[Fe(CN)_6]$
 - (e) $[Fe(NH_3)_5]^{+2}$
- 2. The complex L-M(dppe)₃]⁺ⁿ forms a racemic mixture with the D enantiomer when warmed gently. Which of these is the most plausible explanation?
 - (a) One dppe ligand completely dissociates and then reattaches in a random arrangement.
 - (b) One or more d-electrons become excited and lead to loss of chirality.
 - (c) Two dppe ligands simultaneously partially dissociates and then reattach in the opposite configuration.
 - (d) The complex goes through a trigonal prismatic intermediate by rotation along the C₃ axis.
 - (e) None of these.
- 3. Given the *trans*-director series, predict the product of these reaction of $Pt(CI)_3(I)^{-2}$ with two equivalents of NH_3 .

trans series:
$$I^- > Br^- > CI^- > NH_3 > H_2O$$

- (a) cis-Pt(NH₃)₂(I)(CI)
- (b) trans-Pt(NH₃)₂(I)(CI)
- (c) cis-Pt(NH₃)₂(Cl)₂
- (d) trans-Pt(NH₃)₂(Cl)₂
- (e) trans -Pt(NH₃)(I)(CI)₂

Answers: E, D, A

Answers to Day 20.

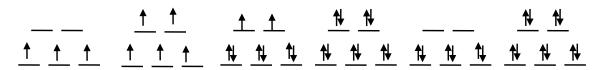
1. Tetrahedral complexes

<u>†</u> _	<u> </u>		\\ \frac{\dagger}{\dagger} \dagger \frac{\dagger}{\dagger} \dagger \dagger \qq \qquad \qquad \qq	
<u>†</u> † †	<u> </u>	<u> </u>	<u>†</u> † †	<u> </u>
<u>†</u> <u>†</u>		<u>₩</u> ₩	<u>₩</u> ₩	<u>†</u> †

Oct d ¹ and d ⁶	Oct d ² and d ⁷	Oct d ³ and d ⁸	Oct d ⁴ and d ⁹	Oct d ⁵ and d ¹⁰
Tetr d ⁴ and d ⁹	Tetr d ³ and d ⁸	Tetr d ² and d ⁷	Tetr d ¹ and d ⁶	Tetr d ⁵ and d ¹⁰

2. Jahn-Teller distortion.

1.

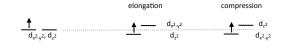


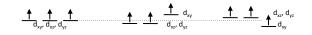
2. No distortion: d^0 , d^3 , d^5 (hs), d^6 (ls), d^8 , d^{10}

Contraction: d¹, d⁴(ls), d⁶(hs)

Elongation: d^2 , d^5 (ls), d^7 (hs)

Contraction or elongation (cannot predict): d⁴(hs), d⁷(ls), d⁹





3. Charge Transfer. One example of L \rightarrow M CT:

